The Strengths and Stressors in Parenting (SSF) Questionnaire - Structural Validity in Parents of Children with Developmental Disabilities

Magnus Ivarsson¹, Henrik Danielsson¹, Anna Karin Andersson^{2,3}, Jennifer Gothilander², & Mats Granlund^{3,4}

¹Linköping University
²Mälardalen University
³Jönköping University
⁴Norwegian University of Science and Technology



Conducted within the CHILD-PMH program





Why do we need a scale focusing on the impact on the family of raising a child with a disability?

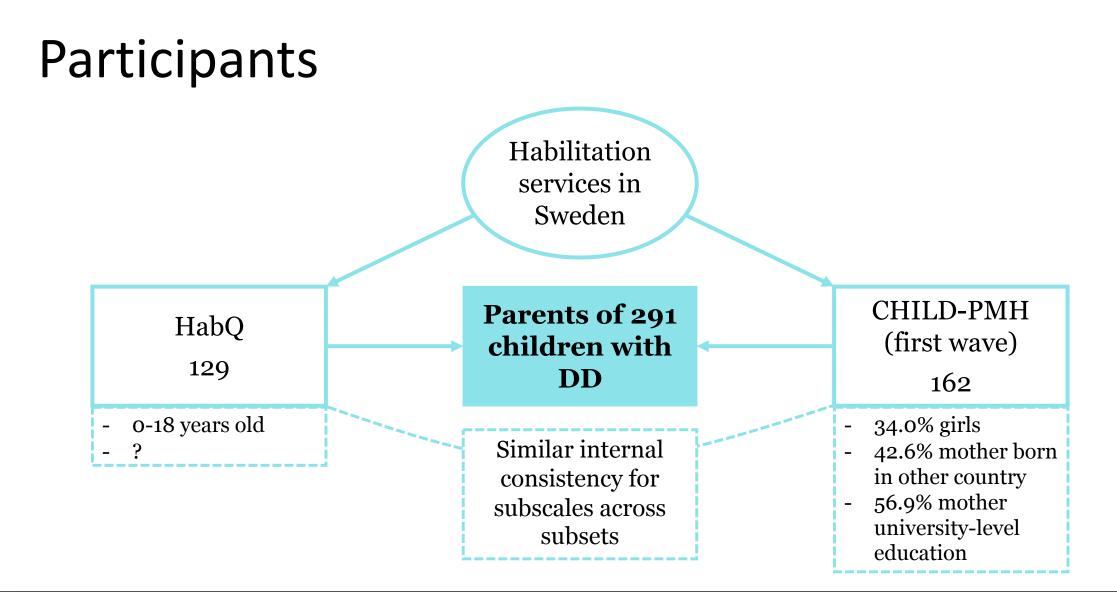
- Family functioning is important for a range of outcomes¹⁻⁴
- Negative emotional impacts on parents is often the only focus⁵⁻⁶
- Lack of Swedish evidence-based scales investigating a broad range of potential impacts
- SSF already in use
- No studies investigating aspects of validity so far
- Aim: to investigate the structural validity and internal consistency of the SSF



SSF: Further development and cultural adaption of the family impact questionnaire (FIQ)⁷

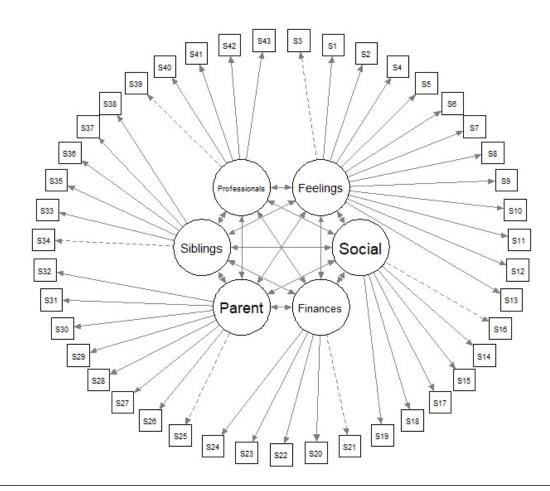
Subscale	Negative impact (example)	Positive impact (example)	
Feelings and attitudes about your parenthood (13 items)	Occasionally I am ashamed of my child	My child makes me feel pride and joy	
Impact on your social life (5)	I do not meet friends as often as I would like	I have made new friends thanks to my child	
Impact on the family finances (8)	The costs for my child is higher compared to those of other children	The childcare allowance provides a good financial supplement	43 items $(1=not at all; 2=a)$
Relationship to your partner/the other parent (6)	My child causes conflict between us	I get support from my child's other parent	little; 3=rather; 4=very much)
Impact on siblings (6)	I am worried that I give too little attention and time with the siblings	The other children have matured thanks to their sibling	
Contact with support system and professionals (5)	It is difficult to gain access to high quality support	The professionals around my child work well together	
Stamina and energy			0=no stress; 10=max. stress
Stress in everyday life			0=lethargic; 10=full of energy







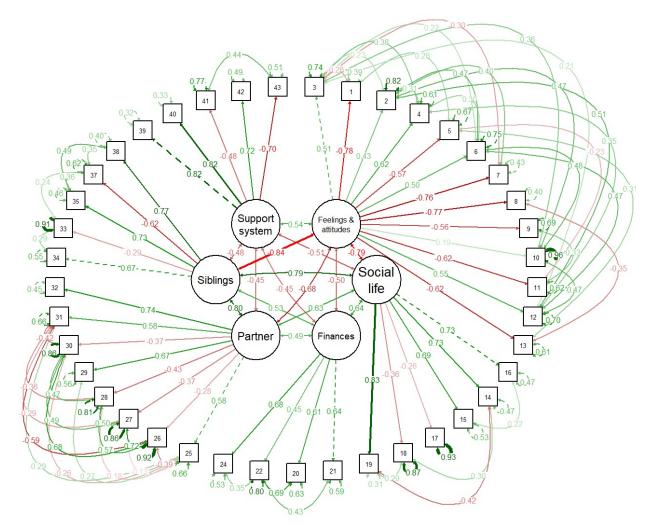
Analyses



- Confirmatory factor analyses
- Intra-factor residual correlations added
- Fit indices considered:
 - *CFI* (acceptable fit \geq .95⁸)
 - SRMR (\leq .08)
 - *RMSEA* (<.06)
 - $\chi^2/df~(\leq 2)$
- Cronbach's α

The final model

- Two items did not contribute significantly to the model and were removed:
 - "The childcare allowance provides a good financial supplement"
 - "The other children have matured thanks to their sibling"
- 56 residual correlations added to final model



Model fit to data ok according to most indices Table 2. Internal consistency of the subscales.

Cronbach's α

Interpretation

Good

Acceptable

Acceptable

Good

Questionable

Acceptable

it of the n	nodel to d	lata.		Feelings and attitudes	0.85
χ^2/df	CFI	RMSEA	SRMR	Social life	0.70
1.75	0.91	0.05	0.078	Family finances	0.76
				Relationship to partner	0.82
				Siblings	0.67
				Support system	0.80



Table 1. Fit of

Model

The six-factor model works ok!

• SSF may be a useful tool in different services offering support to families with children with DD

Limitations

- Only one aspect of validity
- Lack of background data in the HabQ subset

Future research

- Other aspects of validity
- Effect of child and family characteristics



References

¹Blacher, J., Lopez, S., Shapiro, J., & Fusco, J. (1997). Contributions to Depression in Latina Mothers with and without Children with Retardation: Implications for Caregiving. *Family Relations*, *46*(4), 325–334. <u>https://doi.org/10.2307/585093</u>

²Magaña, S., Schwartz, S. J., Rubert, M. P., & Szapocznik, J. (2006). Hispanic Caregivers of Adults With Mental Retardation: Importance of Family Functioning. *American Journal on Mental Retardation*, *111*(4), 250–262. <u>https://doi.org/10.1352/0895-8017(2006)111[250:HCOAWM]2.0.CO;2</u>

³Magaña, S., Seltzer, M. M., & Krauss, M. W. (2004). Cultural context of caregiving: Differences in depression between Puerto Rican and non-Latina White mothers of adults with mental retardation. *Mental Retardation*, *42*(1), 1–11. <u>https://doi.org/10.1352/0047-</u> <u>6765(2004)42<1:CCOCDI>2.0.CO;2</u>

⁴Sikora, D., Moran, E., Orlich, F., Hall, T. A., Kovacs, E. A., Delahaye, J., ... Kuhlthau, K. (2013). The relationship between family functioning and behavior problems in children with autism spectrum disorders. *Research in Autism Spectrum Disorders*, *7*(2), 307–315. <u>https://doi.org/10.1016/j.rasd.2012.09.006</u>

⁵Hastings, R. P., & Taunt, H. M. (2002). Positive perceptions in families of children with developmental disabilities. *American Journal of Mental Retardation: AJMR*, *107*(2), 116–127. <u>https://doi.org/10.1352/0895-8017(2002)107<0116:PPIFOC>2.0.CO;2</u>

⁶Hastings, R. P. (2016). Chapter Six - Do Children With Intellectual and Developmental Disabilities Have a Negative Impact on Other Family Members? The Case for Rejecting a Negative Narrativea. In R. M. Hodapp & D. J. Fidler (Eds.), *International Review of Research in Developmental Disabilities* (pp. 165–194). Academic Press. <u>https://doi.org/10.1016/bs.irrdd.2016.05.002</u>

⁷Donenberg, G., & Baker, B. L. (1993). The impact of young children with externalizing behaviors on their families. *Journal of Abnormal Child Psychology*, *21*(2), 179–198. <u>https://doi.org/10.1007/BF00911315</u>

⁸Schreiber, J. B., Nora, A., Stage, F. K., Barlow, E. A., & King, J. (2006). Reporting Structural Equation Modeling and Confirmatory Factor Analysis Results: A Review. *The Journal of Educational Research*, 99(6), 323–338. <u>https://doi.org/10.3200/JOER.99.6.323-338</u>



Thanks to the families participating in the study, Malin Broberg for consultations about the scale, and the researchers and clinicians who collected the data.

There are no conflict of interest to declare.

We acknowledge the support from the Swedish Research Council in funding this study.

Contact: magnus.lvarsson@liu.se

Thank you!

